

PRODUCT FEATURES:

Angular round shower arm with flange.

Easy to install.

MATERIALS:

Solid brass, for durability and reliability.

Finishes with ultra high resistance to corrosion and tarnishing.

ACCESORIES:

Round flange.

INSTALLATION:

Wall mount.

1/2" - 14 NPT connection.

CODES AND STANDARDS:

ASME A112.18.1 / CSA B125.1-2018, Plumbing Supply Fittings NSF/ANSI 61/ANSI-2020, Drinking Water System Components - Health Effects NSF/ANSI 372-2016, Drinking Water Systems Components - Lead Content

FINISHINGS:

BB **PVD Brushed Brass**

BW **Bright White**

MB Matte Black

PC Polished Chrome

PCO PVD Polished Copper

PG **PVD** Polished Gold

PGH PVD Polished Graphite

PΝ **PVD Polished Nickel**

RG **PVD Rose Gold**

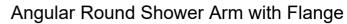
SC **PVD Satin Copper**

SGH PVD Satin Graphite

PVD Satin Nickel

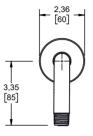
SRG PVD Satin Rose Gold








Estimated Dimensions Dim. inch. [mm]







NOTES:

Install the product according to the Installation Guide.